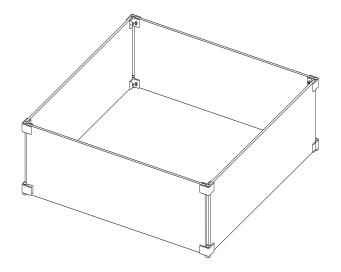


Square Glass Fire Pit Wind Guard

Item #: 63247





ATTACH YOUR RECEIPT HERE

Keep a copy of your proof of purchase or order confirmation which will be needed if you need to contact us about warranty coverage.

Purchase Date:



SAVE THESE INSTRUCTIONS FOR FUTURE REFERENCE.



Questions, problems, missing parts?

Before returning to your retailer, our Florida-based customer service team is available to assist. *English & Spanish Speaking.*

Call toll-free	(866) 985-7877	9 a.m. – 9 p.m., EST
Email	cservice@welltraveled.net	
Live chat	www.balkenehome.com	9 a.m. – 6 p.m., EST., Monday – Friday

10072021





BEFORE YOU BEGIN

Before beginning assembly, make sure all parts are present. Compare parts received with the "Package Contents." If any part is missing or damaged, do NOT attempt to assemble the product. Please read and understand this entire manual before attempting to assemble, operate or install this product. If you have any questions regarding the product, please contact customer service.



SAFETY INFORMATION

WARNING

DO NOT stand or allow children to stand on the assembled product. DO NOT tighten bolts completely until instructed to do so. After final alignment, make sure all hardware is securely fastened. NEVER use a power tool to assemble or tighten your item. Perform periodic checks to make sure the hardware is secure and tighten if needed.

CAUTION

READ all instruction before beginning assembly. Failure to do so may result in faulty assembly and potential injury. Assemble the item on a soft, non-abrasive surface such as a carpet or cardboard to avoid damaging the item.

PACKAGE CONTENTS





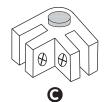
PART	DESCRIPTION	QUANTITY
A	Glass Panel	4



HARDWARE CONTENTS



Construction Bracket Qty: 4



Bottom Bracket Qty: 4



Screwdriver Qty: 1

ASSEMBLY





PREPARATION

Before beginning assembly, be sure to empty contents of carton and make sure all parts are present. If any parts are missing, please contact Customer Service at (866) 985-7877, 9 a.m. - 9 p.m., EST., or email **cservice@welltraveled.net**.

Carefully remove the glass panels from the packaging and inspect for any damage such as chips or cracks. Place glass panels on a soft, flat surface to prevent any damage. Before assembly, ensure that each bracket has 2 set-screws, with silicone pads attached at the tip.

Estimated Assembly Time: 30 minutes | Do NOT over-tighten hardware!

You will assemble the wind guard upside-down.

Loosen the set-screws in one **Top Bracket** (2), then slide two **Class Panels** (2) into the bracket as shown.

Align bracket with lower (top) edges of each Glass Panel.

Verify that a small silicone pad is in place at tip of each bracket set-screw. **Do NOT tighten metal screw directly to the glass if pad is missing. Check the carton or contact Customer Service.**

Carefully tighten set-screws until snug. WARNING: overtightening can break glass!

Continue to join **Class Panels (a)** one at a time by the same procedure as in Step 1 until all four panels are in place to form a square. Once all four **Class Panels** and **Top Brackets (3)** are in

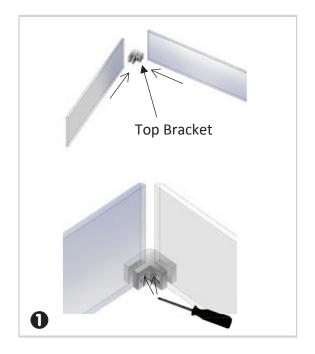
place, check the security of all eight set screws.

Hardware Used:

Hardware Used:

B Top Bracket ×1

• Top Bracket ×3







ASSEMBLY



3

Loosen set-screws and carefully slide **Bottom Bracket (b)** onto each panel joint, with foot pad pointed up.

Position the bottom edge of the metal **Bracket** flush with the edge of the glass panels, adjusted so the foot pad will hold the assembled guard slightly off the table surface when placed upright.

Check that the silicone screw pads are in place, then secure both set-screws, making sure not to over-tighten.

Secure three remaining brackets using the same procedure.

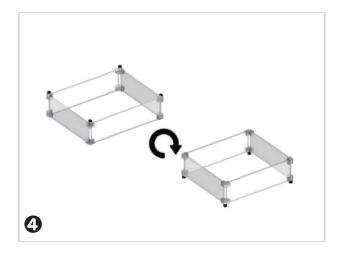
3

Hardware Used:

G Bottom Bracket ×4

Carefully (using two people if possible) turn the assembled wind guard upright. Gently set the glass guard onto the fire pit table, positioning the feet flat and level outside the edges of the burner. Check that the glass panels are not directly touching the tabletop, and are held off slightly by the foot pads of the lower brackets. Ensure that the gripper foot pads are not sitting directly on the fire bowl.

Be aware that the glass and hardware may become warm or hot after prolonged burning of the fire pit and take reasonable precautions to avoid burns.



CARE:

When wind guard is completely cool, it may be cleaned with a soft cloth or paper towel and standard glass cleaner. Never spray cleaner or water on a hot wind guard, as it could crack or shatter.

Store the wind guard in a safe place during poor weather or when not in regular use.





bv

Fire Sen

With proof of purchase from an authorized retailer, this product is warranted for a period of 1 year from original purchase date against defects in materials and workmanship under normal use. This warranty does NOT cover normal wear/weathering, exposure to water, freezing temperatures, oils, fluids, or chemicals OR use in a commercial context if the unit is not designated as a commercial model. At Well Traveled Living's sole discretion, products under warranty will be repaired and/or replaced at no charge to the customer. Returns sent back to Well Traveled Living must be sent via prepaid freight in the original retail packaging.

For warranty service, contact Balkene Home/Well Traveled Living at the address, phone numbers or website and email listed in this owner's manual. Be sure to have your sales receipt, date of purchase and catalogue/model numbers available when calling. All warranty service will be coordinated by Well Traveled Living's Amelia Island, Florida service center. This warranty is extended only to the original owner. Proof of purchase will be required before warranty service is rendered. The sales receipt is the only valid proof of purchase. This warranty only covers failures due to defects in materials or workmanship which occur during normal use. Failures and/or damage which result from accident, negligence, misuse, abuse, neglect, mishandling, alteration or modification, failure to maintain, improper assembly or maintenance, service by unauthorized agency or use of unauthorized components or damage that is attributable to acts of God are NOT covered.

This limited warranty gives you specific legal rights and you may also have other rights which vary from jurisdiction to jurisdiction. The provisions of the United Nations Convention on Contracts for the Sales of Goods shall not apply to this limited warranty or the sale of products covered by this limited warranty. • THERE ARE NO EXPRESS WARRANTIES EXCEPT AS LISTED.

WARRANTY

- PURCHASER ASSUMES ALL RISKS IN THE ASSEMBLY AND OPERATION OF THIS UNIT.
- FAILURE TO FOLLOW WARNINGS AND OPERATIONAL INSTRUCTIONS CONTAINED IN THIS MANUAL CAN RESULT IN SEVERE PROPERTY DAMAGE AND/OR PERSONAL INJURY.
- · IN NO EVENT WILL WELL TRAVELED LIVING, OR ITS DIRECTORS. OFFICERS OR AGENTS BE LIABLE TO THE PURCHASER OR ANY THIRD PARTY, WHETHER IN CONTRACT, IN TORT, OR ON ANY OTHER BASIS, FOR ANY INDIRECT, SPECIAL, PUNITIVE, EXEMPLARY, CONSEQUENTIAL, OR INCIDENTAL LOSS, COST, OR DAMAGE ARISING OUT OF OR IN CONNECTION WITH THE SALE, MAINTENANCE, USE, OR INABILITY TO USE THE PRODUCT, EVEN IF WELL TRAVELED LIVING OR ITS DIRECTORS, OFFICERS OR AGENTS HAVE BEEN ADVISED OF THE POSSIBILITY OF SUCH LOSSES, COSTS OR DAMAGES, OR IF SUCH LOSSES, COSTS, OR DAMAGES ARE FORESEEABLE. IN NO EVENT WILL WELL TRAVELED LIVING, OR ITS OFFICERS, DIRECTORS, OR AGENTS BE LIABLE FOR ANY DIRECT LOSSES. COSTS OR DAMAGES THAT EXCEED THE PURCHASE PRICE OF THE PRODUCT.
- SOME JURISDICTIONS DO NOT ALLOW THE EXCLUSION OR LIMITATION OF INCIDENTAL OR CONSEQUENTIAL DAMAGES, SO THE ABOVE LIMITATION OR EXCLUSION MAY NOT APPLY TO THE PURCHASER.

EXTEND YOUR WARRANTY

When you purchase a Fire Sense or Balkene Home product from any authorized retailer, you'll have peace of mind in knowing that it comes with a one-year warranty. Extend your warranty for *an additional year* when you review your item at **balkenehome.com** within 365 days of purchase.



Important Notice

Before returning to place of purchase—for customer service and warranty issues:

Distributed by: Well Traveled Living 716 S 8th Street, Amelia Island, FL 32034 balkenehome.com cservice@welltraveled.net (866) 985-7877

Call toll-free(866) 985-78779 a.m. - 9 p.m., ESTEmailcservice@welltraveled.netLive chatbalkenehome.com9 a.m. - 6 p.m., EST, Mon - Fri

Fire Sense,[®] Patio Sense,[®] Avalon Home,[®] Mojave Sun,[®] Vulcan,[®] Balkene Home[®] and Well Traveled Living[®] are registered trademarks of Well Traveled Imports, Inc.[®] All assembly instruction presentations are the property of Well Traveled Imports, Inc.[®] and are protected by U.S. copyrights and trademarks. All rights reserved.