DRT4000-E & DRT4200-E SERIES

Framing Dimensions - Inches (millimeters) Model D** DRT4240-E 40-7/8 (1039) 41-1/4 (1048) 43-3/4 (1111) 23 (585) DRT4245-E 41-1/4 (1048) 55-3/4 (1417) 45-7/8 (1166) 23 (585) DRT4040-E 40-7/8 (1039) 41-1/4 (1048) 43-3/4 (1111) 23 (585) DRT4045-E 45-7/8 (1166) 41-1/4 (1048) 43-3/4 (1111) 23 (585)

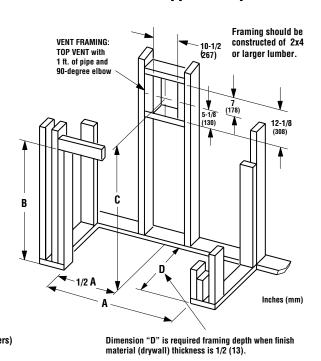
Model	F	G	Н	J	K
DRT4240-E	40-7/8 (1039)	78-1/4 (1988)	55-1/2 (1410)	40-1/2 (1029)	15-7/8 (404)
DRT4245-E	45-7/8 (1166)	85-7/8 (2182)	61 (1550)	40-1/2 (1029)	17-1/2 (445)
DRT4040-E	40-7/8 (1039)	78-1/4 (1988)	45-3/8 (1153)	40-1/2 (1029)	15-7/8 (404)
DRT4045-F	45-7/8 (1166)	85-7/8 (2182)	61 (1550)	40-1/2 (1029)	17-1/2 (445)

Front to rear with 1" distance to wall 7 (178) Inches (millimeters)

Back wall of chase/enclosure (including finishing materials)

- C = Minimum height of top vent installations
- Minimum opening size; additional 1/8" per side is recommended.

DIRECT-VENT FIREPLACES Appliance Specifications



NOTE: Framing specifications do NOT apply for flexible venting. When using flexible venting, refer to the instruction manual for framing dimensions.

В

35-1/2 (902)

Top View

40" Models	37-7/8 (962)	6-7/
45"Models	42-7/8 (1089)	6-7/

37-1/8 (943)

Model

40" Models

45"Models 37-1/8 (943) 35-1/2 (902) 24-1/2 (623) 39-1/4 (997) 35 (889) Model 7/8 (175) 21 (534) 12-3/8 (315) 7/8 (175) 21 (534) 12-3/8 (315)

C*

24-1/2 (623)

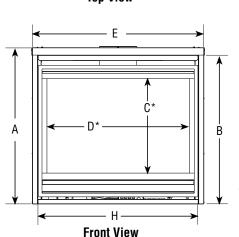
Inches (millimeters) * C and D are glass viewing area dimensions

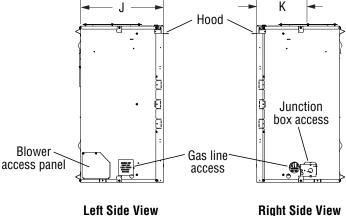
D*

34-1/4 (870)

30 (762)

Diagrams, illustrations and photographs are not to scale. Consult installation instructions. Product designs, materials, dimensions, specifications, colors, and prices are subject to change or discontinuance without notice.





Left Side View

Page 1 of 2

P/N 901277-01 REV. NC 08/2024

Fireplace Dimensions

Framing Dimensions

Product Reference Information				
Cat. No.	Model	Ship. Wt.	Ship. Volume	
F5011	DRT4040TEN-E	040 II	40 "	
F5012	DRT4040TEP-E	210 lb.	43 cu. ft.	
F5013	DRT4045TEN-E	000 11	40 "	
F5014	DRT4045TEP-E	223 lb.	43 cu. ft.	

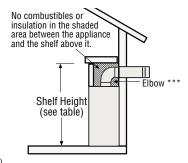
	Draduat Dafaranaa	Informatio	n	
	Product Reference Information			
Cat. No.	Model	Ship. Wt.	Ship. Volume	
F5015	DRT4240TEN-E	210 lb.	43 cu. ft.	
F5016	DRT4240TEP-E	21010.	45 Gu. 11.	
F5017	DRT4245TEN-E	223 lb. 43 cu. ft.		
F5018	DRT4245TEP-E	223 IU.	45 GU. II.	



Tested to ANSI Z21.50 (in Canada, CSA-2.22) & CSA 2.17:17 (R2022) in both USA and Canada, as vented gas fireplace heaters.

Shelf Height Minimum Clearances

	Top Vent with 90° Elbow ***		
Model	Secure Vent® (using rigid elbow)	Secure Flex® (using flex elbow)	
DRT4040-E	52" (1321 mm) *	54" (1372 mm) *	
DRT4045-E	52" (1321 mm) *	54" (1372 mm) *	
DRT4240-E	68" (1727 mm) *	70" (1778 mm) *	
DRT4245-E	68" (1727 mm) *	70" (1778 mm) *	



Minimum Clearances • Inches (millimeters)		
Back	1-1/2" (38mm) to wrapper 0" (0 mm) to Spacers	
Sides	1/2" (13 mm) to wrapper 0" (0 mm) to Spacers 2	
Top Standoffs	0" (0 mm) to top standoffs	
Floor	0" (0 mm)	
From Bottom of Unit To Ceiling	64" (1626 mm)	
Vent	3 (77) Top ① 1 (26) Sides & Bottom	

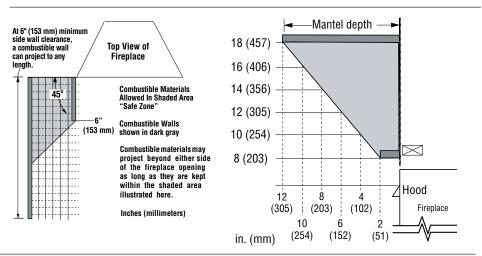
1 NOTE: 3" (77 mm) above any horizontal/inclined vent component.

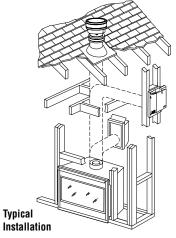
3 feet (0.9 meters)

SERVICE CLEARANCES Feet (meters)

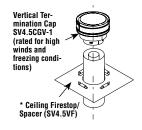
2 NOTE: See Installation Instructions Manual (Step 1) for clearance requirements to the nailing flange located at each side of the unit and any screw heads adjacent to it.

- Includes 3" clearance to combustibles (required above vent components)
- *** 40" models may connect an elbow directly to the top flue collar. 45" models must use, at a minimum, a 1 foot vertical section before connecting an elbow.



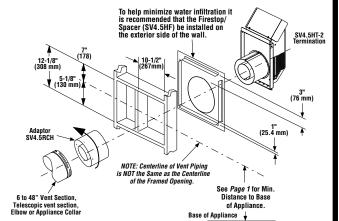


Printed in U.S.A. © 2024 Innovative Hearth Products P/N 901277-01 REV. NC 08/2024



Roof Framing Min. 10-1/2" > (267 mm) Min. 10-1/2' (267 mm)

Uses 4.5" / 7.5" Secure Vent® Rigid and Secure Flex® Direct-Vent Components



Specifications and clearances are subject to change without notice. Refer to Installation Manual before installation of these appliances for updated dimensions and instructions.



