Burner Collection



16" Burner



Included Accessories

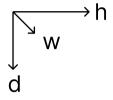






Burner Collection 16" Burner





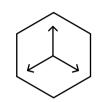












Dimensions	Fuel	Heats on Average	Fuel	Thermal Output	Approx.	Minimum Room
H x W x D mm/in	Capacity	(indoors)	Consumption	Net (MAX)	Burn Time	Size (per burner)
89 × 406 × 156 3.5 × 16.0 × 6.0	3.5L	Over 69m² [742 ft²]	0.27L per hour	17,000 BTU/h 5.0 Kw	8-9 hours	150 sq. ft.

Awards

2010 Winner Outdoor Hearth Products

Vesta Awards

Application

Indoor & Outdoor

Burner Colour



Stainless Steel

Materials

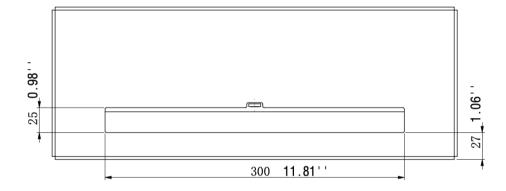
Grade 304 Stainless Steel Construction

Approx. Weight

9 lbs

Fuel Type

Bio Ethanol Fuel



153 **6.02**''

114 4.49'_

Inserting within a firebox setting:

The Bio Flame 16" BURNER can only be fitted into a non-combustible firebox that has minimum clearances of 24"W x 20"H x 14"D.

Custom made fireboxes must:

- Be made our of a non-combustible material such as stainless steel
- *When recessing the tray into a non-combustible base with no firebox, the overhead clearance required is 60"MIN. to the nearest combustible*

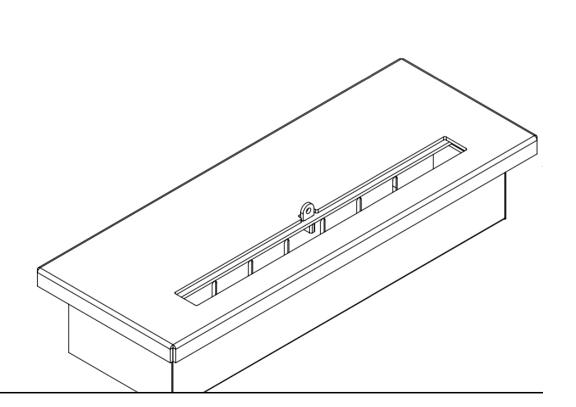


Global Compliance

All burners are UL Listed in accordance with ANSI/ UL1370 in the USA and comply with the ACCC Safety Mandate for Australia.



Lifetime Warranty



FOR MORE INFORMATION PLEASE REFERENCE THE CLEARANCE & INSTALLATION MANUAL

*Dimensions may vary by 2% (plus or minus) due to material attributes. Template not provided. The Bio Flame recommends using the actual fireplace or burner model when making final cut out

