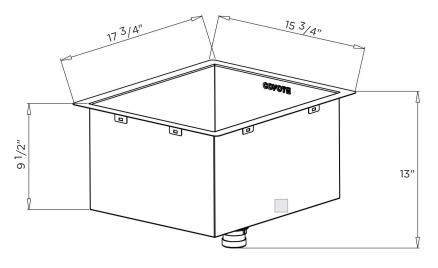
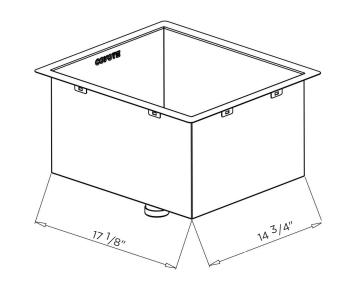
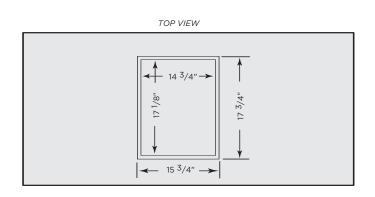
## C1SINK1618 INSTALL GUIDE

## **DIMENSIONAL RENDERINGS**







Overall Product Dimensions					
Model No.	Height	Width	Depth		
C1SINK1618	13″	15 <sup>3</sup> /4″	17 <sup>3</sup> /4″		

13" CUTOUT HEIGHT INCLUDING COUNTERTOP & DRAIN	CUTOUT WIDTH	
	FRONT VIEW	

Cutout Dimensions for Island					
Model No.	Height	Width	Depth		
C1SINK1618	13″	14 <sup>3</sup> /4"	17 <sup>1</sup> /8″		

## Install Notes:

- ✓ The C1SINK1618 is a universal mount sink
  - It can either rest (hang down) from the counter top, or it can be placed under the counter top
- $\checkmark$  A drain and strainer is included with the sink
- $\checkmark\,$  No faucet is included with the purchase of a C1SINK1618

