

# **DIRECT-VENT FIREPLACES**

## Tahoe Deluxe DVP36FP

Spec Sheet



#### **GLASS VIEWING AREA**

32 1/2" W x 22" H

#### **ACTUAL DIMENSIONS**

39" W x 34 3/4" H x 19 7/8" D

#### **INCLUDES**

 4-piece Ceramic Fiber log set on Slope Glaze Burner

### **REQUIRES**

• Fireplace Barrier Screen or Door Set and Frame with Barrier Screen

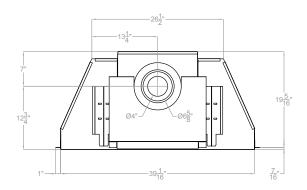
#### **TECHNICAL INFORMATION**

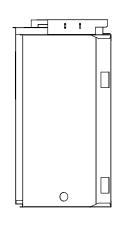
- Maximum heat output: 27,000 BTU (LP), 25,000 BTU (Nat)
- Weight: 128 lbs
- Efficiency Rating:
  - -68.84% A. F. U. E.
  - -67.20% P4
- Clearances
  - Side Wall: 0"
  - Top Trim: 0"
- Type of Gas: LP or Natural
- Iron Pipe Size: 1/2-inch
- Ignition Systems: Intermittent Pilot, Millivolt
- Vent Size: 4 x 6 inch. Top and Rear Vent (LP - Top Vent only)

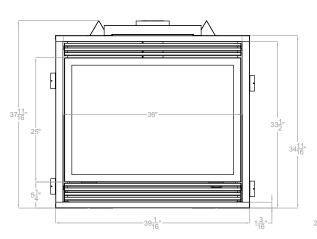
## FIELD INSTALLED ACCESSORIES

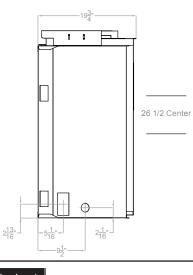
- Liners: Aged Brick, Black Porcelain, Herringbone Brick, Stacked Limestone
- Blower, Automatic
- Outer Frame: Steel Frame -Hammered Pewter, Matte Black, Aluminum Frame - Hammered Pewter, Matte Black
- Decorative Louvers:
   Mission Hammered Pewter, Matte
   Black Arch Hammered Pewter,
   Matte Black

### DVP36FP

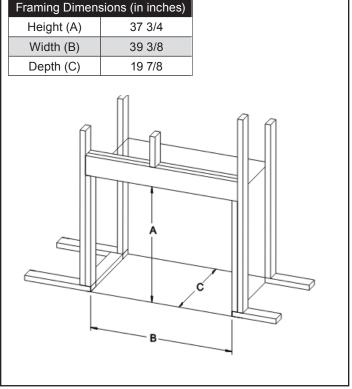








Clearance to Combustibles (in inches)	
Back	0 (0 mm)
Side	0 (0 mm)
Floor	0 (0 mm)
Top Stand-off	0 (0 mm)
Top Framing Edge	3 (76 mm)
SEE MANTLE CHART FOR MINIMUM HEIGHT OF MANTLE ABOVE UNIT OF MANTLE ABOVE UNIT FINISHED WALL (COMBUSTIBLE) NON-COMBUSTIBLE FIRST 6" (SEE MAGNIFIED VIEW)  NAILING FLANGES  TOP FRAMING LEDGE GLASS FRONT	



Empire is committed to continuous product improvement; specifications are subject to change without notice. Dimensions in this brochure are approximate; read and follow the framing dimensions in the owners manual supplied with your Empire product. Flame size, shape, and color will vary from photos. Our mantels feature natural veneers and hand-rubbed finishes - wood grain and color will vary. Adjust light levels and use "natural light" incandescent bulbs to enhance the dramatic look for your wooden mantel.

Member of the following industry associations:









This appliance is design-certified to the ANSI standard by:







**SINCE 1932** Empire Comfort Systems Inc. 918 Freeburg Ave. Belleville, IL 62220-2623 info@empirecomfort.com 01/18