DVCP-3 AND LATER LINER KITS INSTALLATION INSTRUCTIONS

BLACK REFLECTIVE LINERS				
MODELS	DESCRIPTION			
DVP32LKR	Traditional			
DVP36LKR	Traditional			
DVP42LKR	Traditional			



CERAMIC FIBER LINERS				
MODELS	DESCRIPTION			
DVP(32,36,42)FAB	Aged Brick			
DVP(32,36,42)FCB	Cottage Brick			
DVP(32,36,42)FRB	Rustic Brick			

INSTRUCTIONS MUST BE LEFT WITH THE OWNER FOR FUTURE REFERENCE AFTER INSTALLATION

Installation of Reflective Liners

Carton Contents:

Rear Liner Left Liner Right Liner

2 - Brackets

2 - #10 x 1/2 Screws

Tools needed: Phillips screw driver

1. Prebend the brackets included with the kit as shown in **Figure 1.**

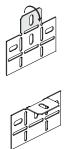
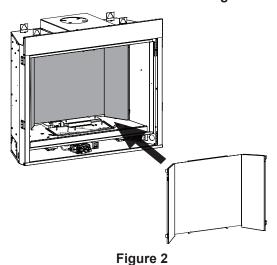


Figure 1

2. Place rear panel on log support in the back of the firebox and hold with one hand. **See Figure 2.**



3. Place left panel against left firebox and rear panel and hold side in place.

4. Secure left panel in place with one of the brackets and a screw from Step 1. **See Figure 3**.

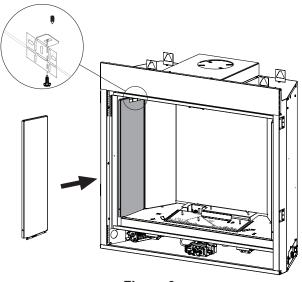


Figure 3

5. Repeat steps three and four for the right side.

Installation of Ceramic Fiber Liners

Carton Contents:

Rear Liner Left Liner Right Liner

2 - Brackets

2 - #10 x 1/2 Screws

Tools needed: Phillips screw driver

Installation of Ceramic Liners

1. Prebend the brackets included with the kit as shown in **Figure 4.**

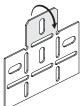




Figure 4

2. Place rear panel on log support in the back of the firebox and hold with one hand. **See Figure 5.**

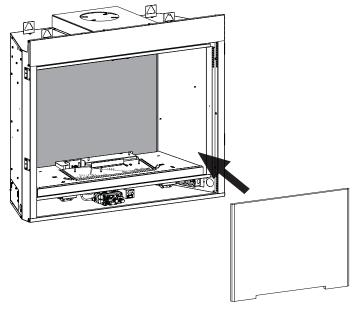


Figure 5

- 3. Place left panel against left firebox and rear panel and hold side in place.
- 4. Secure left panel in place with one of the brackets from step 1 and a screw. **See Figure 6**.

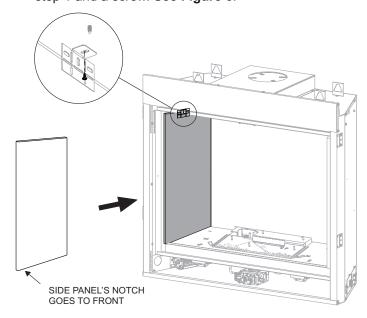
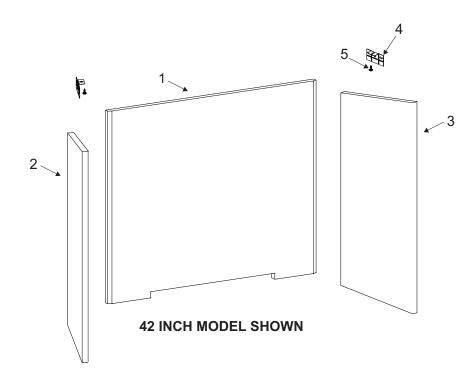


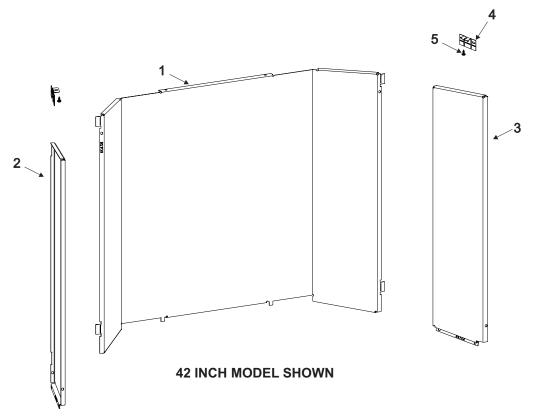
Figure 6

5. Repeat steps three and four for the right side.



BRICK LINER PARTS LIST

	32"	36"	42"		
INDEX NO.	PART N	PART NUMBERS - DVP(32,36,42)FAB		AGED BRICK LINER	QTY
1	37649	37665	37681	REAR	1
2	37650	37666	37682	LEFT	1
3	37651	37667	37683	RIGHT	1
4	29270	29270	29270	LINER BRACKET	2
5	R2737	R2737	R2737	SCREWS-#10 x 1/2	2
INDEX NO.	PART NUMBERS - DVP(32,36,42)FCB		COTTAGE BRICK LINER	QTY	
1	37654	37670	37686	REAR	1
2	37655	37671	37687	LEFT	1
3	37656	37672	37688	RIGHT	1
4	29270	29270	29270	LINER BRACKET	2
5	R2737	R2737	R2737	SCREWS-#10 x 1/2	2
INDEX NO.	PART NUMBERS - DVP(32,36,42)FRB		RUSTIC BRICK LINER	QTY	
1	37660	37676	37692	REAR	1
2	37661	37677	37693	LEFT	1
3	37662	37678	37694	RIGHT	1
4	29270	29270	29270	LINER BRACKET	2
5	R2737	R2737	R2737	SCREWS-#10 x 1/2	2



REFLECTIVE LINER PARTS LIST

INDEX NO.	DVP32LKR	DVP36LKR	DVP42LKR	PORCELAIN LINER
1	31605BL	31624BL	31708BL	REAR
2	31607BL	31607BL	31710BL	LEFT
3	31608BL	31608BL	31712BL	RIGHT
4	29270		LINER BRACKET	
5	R2737		SCREWS - #10 x 1/2	



Empire Comfort Systems Inc. Belleville, IL

If you have a general question about our products, please e-mail us at info@empirecomfort.com.

If you have a service or repair question, please contact your dealer.

SINCE 1932

www.empirecomfort.com

Page 4 37706-0-1116