

INSTALLATION INSTRUCTIONS

PIONEER

VENTED DECORATIVE GAS LOG SET

MODELS LPR36-1

For use on burner model: BX36N-1

CONGRATULATIONS on the purchase of your new DECORATIVE VENTED GAS LOG SET! Your Decorative Gas Log Set is designed and intended for installation in an approved, existing, fully vented, woodburning fireplace, with a gas hook-up.

Once you place the brick riser and base logs, you are free to arrange the remaining logs to suit your taste and even re-arrange them from time to time to suit your whimsy. The log placement shown in this manual replicates the set-up shown in the brochure and provides a great flame pattern.




WARNING: If the information in this manual is not followed exactly, a fire or explosion may result causing property damage, personal injury or loss of life.

IMPORTANT! Read these instructions carefully before installing or operating this gas appliance. These instructions should be left with the homeowner for future reference.

WARNING: This log set is to be installed only in a solid-fuel burning fireplace with a working flue constructed of non-combustible material. The vent damper must also have a damper clamp attached to it to keep the damper from accidentally closing during operation.

LOG IDENTIFICATION



Page 2 35989-0-0615

LOG IDENTIFICATION




Note: Logs are not shown to scale.


Note: Logs may differ from those shown.

LOG PLACEMENT

1. Attention: The placement of the logs in this step is mandatory. Place Logs A through G as shown.



2. Empire recommends placing the remaining logs as shown. However, placement of Logs H through Q is at the discretion of the homeowner.



Note: Log A is hidden behind logs.

Page 4 35989-0-0615

MASTER PARTS DISTRIBUTOR LIST

To Order Parts Under Warranty, please contact your local Empire dealer. See the dealer locator at www.empirecomfort. com. To provide warranty service, your dealer will need your name and address, purchase date and serial number, and the nature of the problem with the unit.

To Order Parts After the Warranty Period, please contact your dealer or one of the Master Parts Distributors listed below. This list changes from time to time. For the current list, please click on the Master Parts button at www.empirecomfort.com. Please note: Master Parts Distributors are independent businesses that stock the most commonly ordered Original Equipment repair parts for Heaters, Grills, and Fireplaces manufactured by Empire Comfort Systems Inc.

Dey Distributing

1401 Willow Lake Boulevard Vadnais Heights, MN 55101

Phone: 651-490-9191 **Toll Free:** 800-397-1339

Website: www.deydistributing.com Parts: Heater, Hearth and Grills

Victor Division of F. W. Webb Company

200 Locust Street Hartford, CT 06114

Phone: 860-722-2433 Toll Free: 800-243-9360 Fax: 860-293-0479

Toll Free Fax: 800-274-2004

Websites: www.fwwebb.com & www.victormfg.com

Parts: Heater, Hearth and Grills

East Coast Energy Products

10 East Route 36 West Long Branch, NJ 07764

Phone: 732-870-8809 Toll Free: 800-755-8809 Fax: 732-870-8811

Website: www.eastcoastenergy.com Parts: Heater, Hearth and Grills

HOW TO ORDER REPAIR PARTS

Parts Not Under Warranty

Parts can be ordered through your Service Person, Dealer, or a Master Parts Distributor. See this page for the Master Parts Distributors list. For best results, the **service person or dealer** should order parts through the distributor. Parts can be shipped directly to the **service person/dealer**.

Warranty Parts

Warranty parts will need a proof of purchase and can be ordered by your Service Person or Dealer. Proof of purchase is **required** for warranty parts.

All parts listed in the Parts List have a Part Number. When ordering parts, first obtain the Model Number and Serial Number from the name plate on your equipment. Then determine the Part Number (**not** the Index Number) and the Description of each part from the following illustration and part list. Be sure to give all this information . . .

Appliance Model Number	Part Description		
Appliance Serial Number	Part Number		
Do not order bolts, screws, washers or nuts. They are standard hardware items and can be purchased at any local hardware store.			
Shipments contingent upon strikes, fires and all causes beyond our control.			

APPLIANCE SERVICE HISTORY					
Date	Dealer Name	Service Technician Name	Service Performed/Notes		
	Double Humb				
	1	1			
	<u> </u>				
I	I	I	I		

Page 6 35989-0-0615

APPLIANCE SERVICE HISTORY						
Date	Dealer Name	Service Technician Name	Service Performed/Notes			
	<u> </u>	<u> </u>				
	1					



Empire Comfort Systems Inc. 918 Freeburg Ave. Belleville, IL 62220

If you have a general question about our products, please e-mail us at info@empirecomfort.com.

If you have a service or repair question, please contact your dealer.

www.empirecomfort.com

Page 8 35989-0-0615