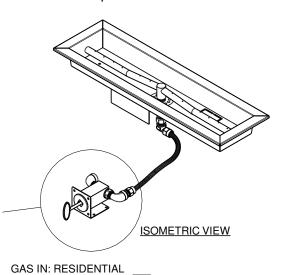


Hearth Products Controls Co CSA CERTIFIED-OUTDOOR USE ONLY FOR COMMERCIAL AND RESIDENTIAL USE

RECOMMENDED ENCLOSURE SIZE 7.9" 5.4" 6.25" (+/- 1") FLEX LINE **KEY VALVE BRACKET BRACKET DETAIL** SIDE VIEW

HEARTH PRODUCTS CONTROLS 3050 PLAINFIELD RD. KETTERING, OH 45432 TOLL FREE: 1-877-433-7001 PHONE: (937) 433-7000 FAX: (937) 433-0704

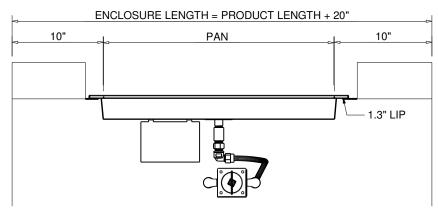


BRACKET DETAIL

1/2" FEMALE PIPE THREAD

www.hpcfire.com

PRESSURE ONLY



FRONT VIEW

MATERIAL: 304 STAINLESS STEEL

DIMENSION CHART			
PAN	BURNER		STND FLEX
	SIZE	BTU	LINE LENGTH
24"	23.5"	50K	36"
36"	35.5"	65K	36"
48"	47.5"	65K	36"
	24" 36"	PAN BUF SIZE 24" 23.5" 36" 35.5"	PAN BURNER SIZE BTU 24" 23.5" 50K 36" 35.5" 65K

Notes:

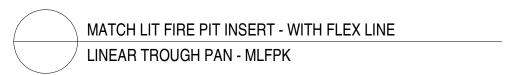
- 1. PROPER VENTING
- ENCLOSURES: Recommend 4 each 18 sq.in. vents on opposing sides (Minimum 2 each 18 sq.in. vents).

 2. GAS SUPPLY FOR USE WITH FIXED PIPING SYSTEMS OR FOR USE WITH SMALL TANKS UP TO 90K.
- - Natural Gas: Operating Supply Pressure: Minimum: 6.0" W.C.; Maximum: 7.0" W.C.
 - LP Gas: Operating Supply Pressure: Minimum: 10.0" W.C.; Maximum: 11.0" W.C.

IMPORTANT: Ensure any flex line that may be used from the permanent main fuel supply to the product is rated to the stated max btu of the product and certified to ANSI Z21.75*CSA 6.27.

- 5. MODIFCATION OF PRODUCT WILL VOID ANY CERTIFICATION AND WARRANTY.
- 6. FOLLOW ALL MANUFACTURER INSTALLATION INSTRUCTIONS AND LOCAL CODES.
- 7. ALL DIMENSIONS ARE CONSIDERED TRUE AND REFLECT MANUFACTURER'S SPECIFICATIONS AS OF THE REVISION DATE.
- 8. DO NOT SCALE DRAWING.
- 9. THESE DRAWINGS ARE FOR SIZING AND PLANNING PURPOSES. ALL INFORMATION CONTAINED HEREIN WAS CURRENT AT THE TIME OF DEVELOPMENT. THE MANUFACTURER'S RESPONSIBLE FOR THE ACCURACY OF THE DRAWING.

 10. CONTRACTOR'S NOTE: FOR PRODUCT AND COMPANY INFORMATION VISIT www.CADdetails.com/info
- REFERENCE NUMBER 771-011.



771-011 REVISION DATE 5/29/2018