

40 611

The Solstice vent free gas insert quickly and easily turns an old, wasteful wood-burning fireplace into a beautiful, highly efficient heat source. Coming from the leader in vent free technology, you can expect the gorgeous Solstice to provide excellent heating efficiency without the high cost of extensive renovations or construction.

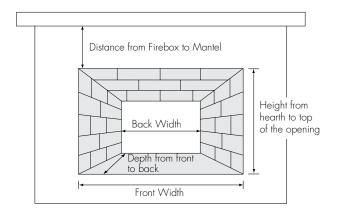
#### Features

and a start of the

- No venting required makes installation fast, easy, and affordable
- Clean design with expansive views
- Customizable to blend with any décor
- Standard blower powers up your heat output
- Operable without power for warmth during outages
- Available in 33" model
- Up to 28,000 BTUs


# STEP 1: Measure your existing fireplace

The height, width and depth of the existing fireplace opening is needed to ensure selection of an appropriately-sized insert.



# STEP 2: Choose your surround

Surrounds cover the gap between the fireplace insert and existing fireplace opening. Choose from two sizes and styles for a unique look.



STEP 3: Customize your insert with optional accessories Select an interior liner and log set to complete your look.

#### Interior liner options



Log set options

Cinnamon firebrick

Colonial red firebrick



Black Magic glass panels



Black porcelain panels

## Additional available options

- Volcanic rock
- Remote controls
- IPI fan kit
- Thermostat bulb sensor

**SPECIFICATIONS** 

Front Width

Actual-A Framing-B

33-1/2"

33-3/8"

Beachcomber



Berkley Oak

Height

Framing-F

24-1/2"

Actual-E

23-7/8"



Depth

Actual-G Framing-H

16

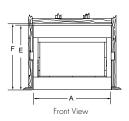
18-1/4"

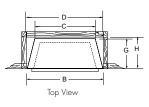
# Highland Oak

Viewing

Area

31" x 19"





Your Monessen Dealer:

Back Width

Actual-C

22-5/8"

Framing-D

33-1/2"



BTU/Hr

Input

28,000 (NG)

27,000 (LP)

# LOVE AT FIRST LIGHT

1 Requires use of small or large Black surround.

To avoid personal injury or property damage, the product described by this brochure must be installed, operated and maintained in strict compliance with the instructions packaged with the product and all applicable building or fire codes. Contact local building or fire officials about restrictions and installation inspection requirements. All photographs and drawings on this brochure are for illustrative purposes only and are not intended for, nor should they be used as a substitute for the instructions packaged with the unit. Appearance and specifications of the product are subject to change without notice. @2016 Hearth & Home Technologies. FPO for FSC certification mark