

Ascent[™] and Acies[™] Linear Series Gas Fireplaces. Distinct Options.

Napoleon's Ascent Linear and Acies series boasts beauty and performance. These linear gas fireplaces can match any room décor or can be stylized to be a focal point in your room.

Their linear look is specifically designed to provide you with a sophisticated fire element that is perfect for both new building and renovation projects. They provide a complete luxurious experience delivered courtesy of the Divinity flame pattern. With the Acies Series you can double the enjoyment and double the statement you make in your home with the See Thru model.

Choose from a broad selection of designer options including surrounds, colored glass, river rocks, driftwood logs, media enhancement Kits and more!

Ascent Linear Series	4 -
Acies Series1	0 - 1
Ascent Linear Series Features & Specifications1	6 - 1
Acies Series Features & Specifications 1	8 - 19





Ascent™ Linear Series

Radiant Heat & Flame Innovation

The Napoleon Ascent⁻ Linear Series are perfect for homeowners, remodelers and custom builders. The Ascent⁻ Linear 36 and Ascent⁻ Linear 46 come standard with an exclusive Topaz CRYSTALINE⁻ ember bed that can be switched out to a completely new look and feel with the Shore Fire, Beach Fire and Mineral Rock Kits which include a variety of rocks, sand, logs and vermiculite.

Available Sizes:







Features



Optional Remote Controls




Topaz CRYSTALINE Ember Bed (included)



MIRRO-FLAME Porcelain Reflective Radiant Panels (Optional)



Optional Premium Blower



eFIRE controller application available free on iTunes and Google Play store

Mobile Device Controlled

Napoleon's **eFIRE** app will revolutionize the way you use your fireplace. We have cracked the code and present to you the first fireplace to be controlled by *Bluetooth** technology, using an intuitive app on your mobile device. Napoleon's **eFIRE** app controls every function of your fireplace including; on/off, flame height and blower speed for total convenience.

(Optional for the Ascent[™] Linear Series)

Style & Size Options

Various Models, Media Kits, Surrounds and Trims Shown



Black Standard Safety Barrier Shown on Ascent" Linear 36 with Shore Fire Media Kit



Black Standard Safety Barrier Shown on Ascent[™] Linear 46 with Shore and Beach Fire Kits combined



Black Standard Safety Barrier
Shown on Ascent[®] Linear 36 with Topaz Glass
Embers (included)



Classic Black Surround Shown on Ascent[™] Linear 36 with Beach Fire and Mineral Rock Kits combined on Clear Glass Beads



Classic Black Surround

Shown on Ascent[™] Linear 46 with Mineral Rock Kit on Black
Glass Embers



Classic Black Surround
Shown on Ascent* Linear 36 with Shore Fire Kit



Premium Brushed Stainless Steel Surround Shown on Ascent[™] Linear 36 with Beach Fire Kit on Amber Glass Embers



Premium Brushed Stainless Steel Surround
Shown on Ascent[™] Linear 46 with Clear Glass Beads



Premium Brushed Stainless Steel Surround Shown on Ascent[™] Linear 36 with Mineral Rock Kit on Topaz Glass Embers









Shore Fire Kit (sand included)



Beach Fire, Shore Fire and Mineral Rock Kits combined



Topaz Glass Embers



Blue Glass Embers



Amber Glass Embers



Black Glass Embers



Red Glass Embers



Topaz Glass Embers (Included)



Clear Glass Embers









Beach Fire Kit on Topaz Glass Embers



MIRRO-FLAME Porcelain Reflective Radiant Panels



AMBIENT-GLOW Ember enhancing Metal Fibers



Blue Glass Beads



Amber Glass Beads



Black Glass Beads




Red Glass Beads



Topaz Glass Beads



Clear Glass Beads





Ascent[™] Linear 36 - Black Standard Safety Barrier



Ascent[™] Linear 36 - Premium Brushed Stainless Steel Surround



Ascent[™] Linear 36 - Classic Black Surround

BL36-1

Up to 17,500 BTU's

Viewing Area: 18 13/16" h x 31 9/16" w



Ascent[™] Linear 46 - Black Standard Safety Barrier



Ascent[™] Linear 46 - Premium Brushed Stainless Steel Surround

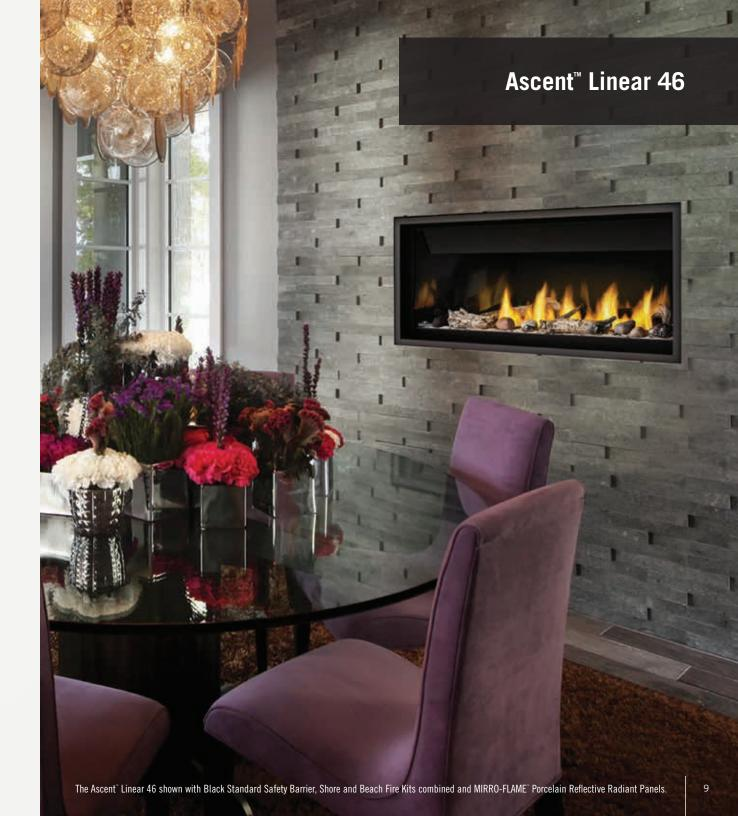


Ascent[™] Linear 46 - Classic Black Surround

BL46

Up to 24,000 BTU's

Viewing Area: 18 13/16" h x 42 1/2" w



Acies[™] Series

Breathtaking Ambiance

With a sleek linear design and a multitude of designer options, Napoleon's Acies series gas fireplaces provide a complete luxurious experience delivered courtesy of their new Divinity flame pattern. Available as a single sided or a two sided See Thru model, the radiant glow is enjoyed through the CRYSTALINE ember bed with the option of adding Beach Fire, Shore Fire, Mineral Rock media enhancement kits and more!

Available Sizes:







Features



Optional Remote Controls



Topaz CRYSTALINE Ember Bed (included)



MIRRO-FLAME Porcelain Reflective Radiant Panels (Optional)



eFIRE controller application available free on iTunes and Google Play store

Mobile Device Controlled

Napoleon's **eFIRE** app will revolutionize the way you use your fireplace. We have cracked the code and present to you the first fireplace to be controlled by *Bluetooth** technology, using an intuitive app on your mobile device. Napoleon's **eFIRE** app controls every function of your fireplace including; on/off, flame height and blower speed for total convenience.

(Optional for the Acies[™] Linear Series)

Style & Size Options

Various Models, Media Kits, Surrounds and Trims Shown



Black Standard Safety Barrier Shown on Single Sided Acies 38 with Topaz

Glass Embers



Black Standard Safety Barrier
Shown on See Thru Acies" 38 with Birch Logs on Topaz
Glass Embers



Black Standard Safety Barrier
Shown on Single Sided Acies 50 with Shore and Beach Fire
Kits combined



Brushed Stainless Steel Surround and 1"
Finishing Trim
Shown on See Thru Acies" 38 with Topaz Glass Embers



Classic Black Surround and 1" Finishing TrimShown on Single Sided Acies" 38 with Topaz Glass Embers



Brushed Stainless Steel Surround
Shown on See Thru Acies" 50 with Topaz Glass Embers



Black Standard Safety Barrier Shown on Single Sided Acies[™] 38 with Birch Logs on Topaz Glass Embers



Brushed Stainless Steel Surround
Shown on See Thru Acies[™] 38 with Beach and Shore
Fire Kits combined



Classic Black Surround
Shown on Single Sided Acies 50 with Mineral Rock Kit on
Topaz Glass Embers





Beach Fire and Shore Fire Kits Combined



Shore Fire Kit (sand included)



Mineral Rock Kit



Topaz Glass Embers



Blue Glass Embers



Amber Glass Embers



Black Glass Embers



Red Glass Embers



Topaz Glass Embers (Included)



Clear Glass Embers









Beach Fire Kit on Topaz Glass Embers



MIRRO-FLAME* Porcelain Reflective Radiant Panels



AMBIENT-GLOW Ember Enhancing Metal Fibers



Blue Glass Beads



Amber Glass Beads



Black Glass Beads



Red Glass Beads



Topaz Glass Beads



Clear Glass Beads

Acies[™] 38

Single-Sided & See Thru Models





Acies[™] 38 - Black Standard Safety Barrier



Acies[™] 38 - Black Standard Safety Barrier



Acies[™] 38 - Brushed Stainless Steel Surround



Acies $^{\!\scriptscriptstyle{\top}}\!\!\!/ 38$ - Classic Black Surround and 1" Finishing Trim

L38N / L38N2

Up to 24,000 BTU's

Viewing Area: 18 13/16" h x 40 3/4" w



Acies[™] 50 - Black Standard Safety Barrier



Acies[™] 50 - Black Standard Safety Barrier



Acies[™] 50 - Brushed Stainless Steel Surround



Acies™ 50 - Classic Black Surround

L50N / L50N2

Up to 30,000 BTU's

Viewing Area: 18 13/16" h x 52 3/4" w



Ascent[™] **Linear Series**

Product Features

- Clean face design with high quality safety barrier included
- Available in Natural Gas and Propane
- SIT Proflame II system (remote control not included)
- Optimized burner performance (for all vent and fuel configurations)
- Includes CRYSTALINE topaz glass ember bed
- **Divinity** flame pattern provides heightened peaks and valleys
- Non-combustible material included, no steel framing required
- Easy access air control for fast and precise air shutter adjustments
- Fuel saving electronic ignition with battery back-up

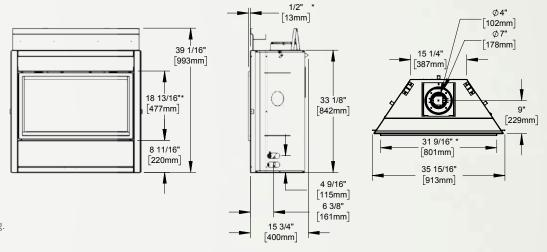
- Electronic Ignition including High/Low Flame adjustment
- Optional MIRRO-FLAME Porcelain Reflective Radiant Panels available
- Low profile optional surrounds available in black and stainless steel
- Optional media includes: Mineral Rock Kit, Shore Fire Kit and Beach Fire Kits, Glass Embers and Glass Beads in various colors!
- Optional blower Kits available
- eFIRE App allows you to customize your enjoyment with the convenience of your mobile device (optional)
- Manual high/low flame adjustment



Ascent™ Linear Series

Dimensions & Specifications

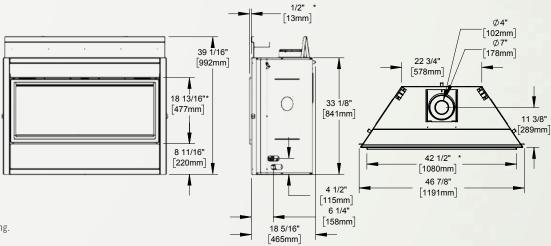
BL36-1



*Finishing flange depth (The finishing flange defines the perimeter of the fireplace opening. Framing or finishing materials must **NEVER** encroach inside the finishing flange).

Product Code			Venting	Hei	ght	Wid	lth	De	pth	Viewir	ng Area	Efficiency
	(Input)	4" / 7"	Actual	Framing	Actual	Framing	Actual	Framing	Height	Width	P4	
BL36-1	17,500	Тор	39 1/16"	39 3/8"	35 15/16"	36 1/2"	15 11/16"	16"	18 13/16"	31 9/16"	51.7%	

BL46



*Finishing flange depth (The finishing flange defines the perimeter of the fireplace opening. Framing or finishing materials must **NEVER** encroach inside the finishing flange).

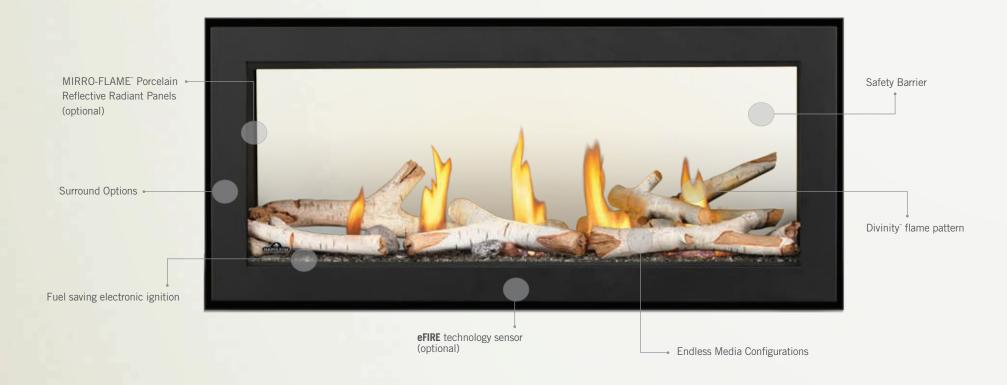
Product Code	BTU's	Venting	Hei	ght	Wi	dth	De	pth	Viewin	g Area	Efficiency
	(Input)	4" / 7"	Actual	Framing	Actual	Framing	Actual	Framing	Height	Width	P4
BL46	24,000	Тор	39 1/16"	39 3/8"	46 7/8"	47 3/8"	18 5/16"	18 9/16"	18 13/16"	42 1/2"	50.3%

Acies[™] Series

Product Features

- Black Standard Safety Barrier included
- Available in Natural Gas and Propane
- New Premium Birch Log Kit available
- SIT Proflame II system (remote not included)
- Includes CRYSTALINE topaz glass ember bed
- **Divinity** flame pattern provides heightened peaks and valleys
- Easy access air control for fast and precise air shutter adjustments
- Fuel saving electronic ignition with battery back-up

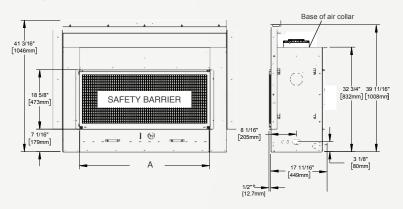
- Electronic Ignition
- Manual High/Low Flame adjustment
- Optional MIRRO-FLAME Porcelain Reflective Radiant Panels available
- Low profile optional surrounds and 1" Finishing Trims available in black and stainless steel
- Optional media includes: Nickel Stix, Mineral Rock Kit, Shore Fire Kit and Beach Fire Kits, Glass Embers and Glass Beads in various colors!
- **eFIRE** App allows you to customize your enjoyment at the convenience of your mobile device (optional)

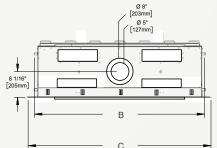


Acies[™] Series

Dimensions & Specifications

Single Sided Model

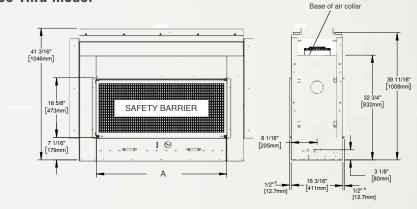


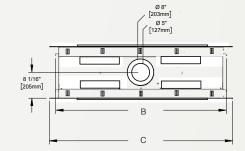


	. L38	L50
А	40 3/4"	52 3/4"
(Finishing Flange)	(1035mm)	(1340mm)
В	53 5/16"	65 5/16"
	(1354mm)	(1659mm)
С	57 5/16"	69 5/16"
	(1456mm)	(1761mm)

*Finishing flange depth (The finishing flange defines the perimeter of the fireplace opening. Framing or finishing materials must **NEVER** encroach inside the finishing flange).

See Thru Model





	L38	L50		
A (Finishing Flange)	40 3/4" (1035mm)	52 3/4" (1340mm)		
В	53 5/16" (1354mm)	65 5/16" (1659mm)		
С	57 5/16" (1456mm)	69 5/16" (1761mm)		

*Finishing flange depth (The finishing flange defines the perimeter of the fireplace opening. Framing or finishing materials must **NEVER** encroach inside the finishing flange).

Product Code	BTU's	Venting	Hei	ght	Wid	dth	De	oth	Glas	s Size	Efficiency
	(Input)	5" / 8"	Actual	Framing	Actual	Framing	Actual	Framing	Height	Width	P4
L38N (Single Sided)	24,000	Тор	39 11/16"	39 15/16"	53 5/16"	53 13/16"	17 11/16"	18"	18 5/8"	40 3/4"	38.5%
L38N2 (See Thru)	24,000	Тор	39 11/16"	39 15/16"	53 5/16"	53 13/16"	16 3/16"	16 3/16"	18 5/8"	40 3/4"	38.5%
L50N (Single Sided)	30,000	Тор	39 11/16"	39 15/16"	65 5/16"	65 13/16"	17 11/16"	18"	18 5/8"	52 3/4"	45.3%
L50N2 (See Thru)	30,000	Тор	39 11/16"	39 15/16"	65 5/16"	65 13/16"	16 3/16"	16 3/16"	18 5/8"	52 3/4"	45.3%



NAPOLEON - CELEBRATING OVER 40 YEARS OF HOME COMFORT PRODUCTS









24 Napoleon Road, Barrie, Ontario, Canada L4M 0G8 103 Miller Drive, Crittenden, Kentucky, USA 41030 7200 Trans Canada Highway, Montreal, Quebec, Canada H4T 1A3

Tel: 1-866-820-8686 napoleonfireplaces.com
















Authorized Dealer

Consult your owner's manual for complete installation instructions and proper clearances to combustible materials. Check all local and national building codes and gas regulations. All specifications are subject to change without prior notice due to on-going product improvements. Products may not be exactly as shown. Flame height and activity is influenced by varying vent configurations and may not appear as shown. Napoleon' is a registered trademark of Wolf Steel Ltd. © Wolf Steel Ltd. EnerGuide - A Canadian efficiency standard based on frequent, short start-up and cool-down cycles. All appliances sold in Canada are subject to this EnerGuide rating system. AFUE- A US efficiency standard (Department of Energy) based on extended on/off cycles, more typical of fireplace usage. Steady State - Reflects the highest possible overall heating efficiency.