

These universal heat-circulating vent-free fireboxes with 24" tall hooded clean-faced openings combine performance, versatility and value to add the finishing touch and ambiance to any home.

FEATURES

- Available in 32", 36" and 42" models with refractory liners and floor
- ♠ Available in 32", 36" and 42" models with fiber liners and black metal floor
- √ 32" model has a 24" tall opening and accepts most 18" vent-free gas logs
- 36" model has a 24" tall opening and accepts most 24" vent-free gas logs
- 42" model has a 24" tall opening and accepts most 30" vent-free gas logs
- All models are heat-circulating with a clean face
- Includes heat deflection hood
- Durable textured powder coat finish
- Includes mesh fire screens
- Optional precision-cut decorative twin-pane screen doors in a textured iron finish
- Optional blower kits available for all models
- Optional outside air kit
- 20-year limited warranty

INTERIOR OPTIONS

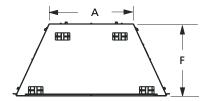


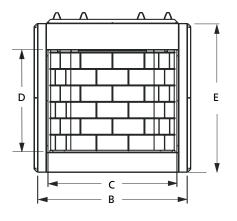
White Stacked Refractory Liner

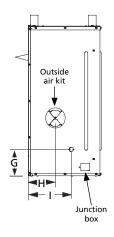


Back Bay Brown Fiber Liner

OPTIONAL ACCESSORIES



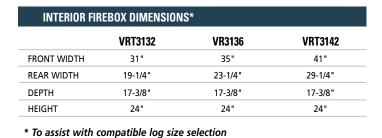




- Decorative twin-pane screen door in a textured iron finish
- Single and variable speed blower kits
- Outside air kits
- Vent-free gas logs

	VRT3132	VRT3136	VRT3142	
А	19-1/2"	23-1/2"	29-1/2"	
В	37-3/4"	41-3/4"	47-3/4"	
С	33"	36"	42"	
D	24"	24"	24"	
Е	37-1/4"	37-1/4"	37-1/4"	
F	20"	20"	20"	
G	7-3/8"	7-3/8"	7-3/8"	
Н	7-1/2"	7-1/2"	7-1/2"	
1	12"	12"	12"	

FRAMING SPECIFICATIONS				
	VRT3132	VRT3136	VRT3142	
Α	38-1/4"	42-1/4"	48-1/4"	
В	40-1/4"	40-1/4"	40-1/4"	
С	20-1/2"	20-1/2"	20-1/2"	





IMPORTANT NOTES:

As with any fireplace, this appliance is extremely hot during operation. Read and understand all operating instructions before using this appliance. For further information, consult your dealer.

Local conditions, such as elevation, wind, vent configuration and choice of fuel will affect overall appearance of the fire and heating performance. Performance can also vary with home design and insulation, climate, condition and type of fuel used, appliance location, burn rate, accessories chosen, chimney installation and how the appliance is operated.

Diagrams, illustrations and photographs are not to scale—consult installation instructions. Product designs, materials, dimensions, specifications, colors and prices are subject to change or discontinuance without notice.





