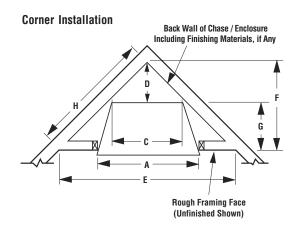
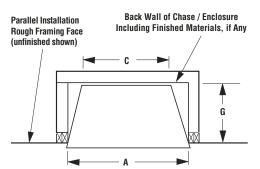
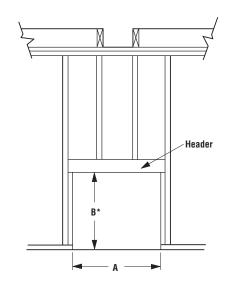
## **VRE4336 AND VRE4342**

## **OUTDOOR VENT-FREE GAS FIREPLACES**



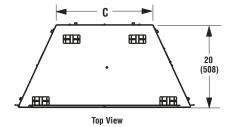


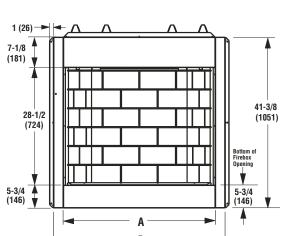


\* Increase Framing Height By 3/4 (19) When Using Optional Drain Pan

Model	Α	В	С	D	E	F	G	Н
36" Model	42-3/4	46-1/2	23-5/8	11-1/4	63-1/2	31-3/4	20-1/2	44-1/4
	(1086)	(1181)	(600)	(286)	(1613)	(807)	( 521)	(1124)
42" Model	48-3/4	46-1/2	29-5/8	14-1/4	69-1/2	34-3/4	20-1/2	49-1/8
	(1238)	(1181)	(753)	(362)	(1765)	(883)	( 521)	(1248)

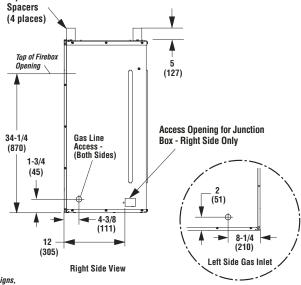
Inches (millimeters)





Model	A	В	C
36" Model	37 (940)	41-3/4 (1061)	23-1/2 (597)
42" Model	43 (1092)	47-3/4 (1213)	29-1/2 (749)

Inches (millimeters)



Front View

Diagrams, illustrations and photographs are not to scale. Consult installation instructions. Product designs, materials, dimensions, specifications, colors, and prices are subject to change or discontinuance without notice.

NOTE: DIAGRAMS & ILLUSTRATIONS ARE NOT TO SCALE.



Top Stand-Off

Framing Dimensions

Fireplace Dimensions

## **VRE4336 AND VRE4342**

Product Information

Cat. No.	Model	Ship. Weight (lbs)	Shipping Volume	
F0511	VRE4336ZEN	265 lb.s	33.1 Cu. Ft.	
F0512	VRE4336ZEN	265 lb.s	33.1 Cu. Ft.	
F0513	VRE4336ZEP	265 lb.s	33.1 Cu. Ft.	
F0514	VRE4336PEP	265 lb.s	33.1 Cu. Ft.	
F0515	VRE4342ZEN	276 lb.s	36.8 Cu. Ft.	
F0516	VRE4342ZEN	276 lb.s	36.8 Cu. Ft.	
F0517	VRE4342ZEP	276 lb.s	36.8 Cu. Ft.	
F0518	VRE4342ZEP	276 lb.s	36.8 Cu. Ft.	

sting Informati



Report No. F14-020

These appliances comply with National Safety Standards and are listed by PFS Corporation to ANSI Z21.91 and CAN 1-2.21 M85 Ventless Firebox Enclosures for Gas-Fired Unvented Decorative Room Heaters.

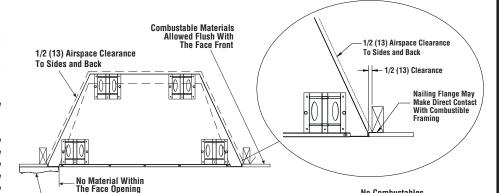
## **CLEARANCES**

Minimum clearance to combustibles for the fireplace is as follows; sides and back-1/2" (13mm), combustible floor -0" (0mm), adjacent wall 6" (152mm), ceiling -72" (1829mm).

NOTE: Clearance behind the nailing flange for both fireplace models is 1/2" (13mm).

NOTE: Adjacent wall considerations are for an adjacent wall to only a single side. Walls should not be placed at the minimum distance on both sides of the fireplace. Allow at least 4 feet on one side of the fireplace.

Inches (millimeters)



Noncombustables May Overlap The Face TOP VIEW

6 (153) Minimum
For Combustible
Materials

See Note

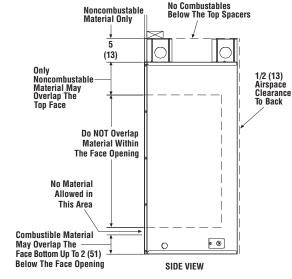
12 (305)
Max.

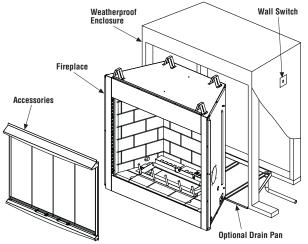
22 (559)
Min.

Wall
Switch

3-3/4 (95)
Max.

**NOTE:** The area above the face to the top of the spacers must be non-combustible materials.





Printed in U.S.A. © 2016 Innovative Hearth Products P/N 900252-01 REV. NC 05/2016



Page 2 of 2