VRT3200 Series

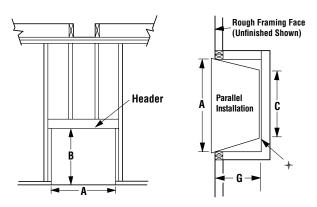
Appliance Specifications

UNIVERSAL VENT-FREE FIREBOXES

Back Wall Of Chase/Enclosure Including Finishing Materials If Any

Corner Installation

A Rough Framing Face (Unfinished Shown)



isting



LISTING: These Universal Vent-Free (built-in) Fireboxes have been tested and approved as Ventless Firebox Enclosures for Gas-Fired Univented Decorative Room Heaters to ANSI 221.91.

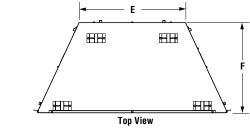
APPROVED GAS LOGS: These appliances are approved for use ONLY with Vent-Free Gas Log Room Heaters listed to ANSI Z21.11.2 which have an input not to exceed 40,000 BTU/Hr.

Framing Dimensions							
Opening	32" Models	36" Models	42" Models				
Α	38-1/4 (972)	42-1/4 (1073)	48-1/4 (1226)				
В	40-1/4 (1022)	40-1/4 (1022)	40-1/4 (1022)				
С	19-5/8 (499)	23-5/8 (600)	29-5/8 (753)				
D	10-1/4 (260)	12-1/4 (311)	15-1/4 (387)				
E	59-3/4 (1518)	63-3/4 (1619)	69-3/4 (1772)				
F	29-7/8 (759)	31-7/8 (810)	34-7/8 (886)				
G*	20-1/2 (521)	20-1/2 (521)	20-1/2 (521)				
Н	42-1/4 (1073)	45 (1143)	49-3/8 (1254)				

^{*} Back wall of chase/enclosure including finishing materials if any.

WARNING

- Do not fill spaces around the firebox with insulation or other materials.
- Do not notch framing or alter the spacers on the appliance.




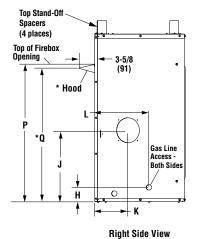
7	/ <u>,::::::::</u>	<u></u>
	Top View	
1 (26)		
Top of Bottom Refractory		Bottom of Firebox Opening
2-3/8_ੈ (61)	A	1-3/4 (45)

Front View

Interior Firebox Dimensions **							
Firebox Model 32" 36" 42"							
Front Width	31"	35"	41"				
Rear Width	19-1/4"	23-1/4"	29-1/4"				
Depth	19-5/8"	19-5/8"	19-5/8"				
Height	27-7/8"	27-7/8"	27-7/8"				

^{**} Dimensions are to assist you in selecting a log set that is a compatible size.





Dimensions - Inches (millimeters)															
Model No.	Α	В	C	D	E	F	G	Н	J	K	L	M	N	P	*Q
VRT3232WS	33	27-7/8	37-3/4	37-1/4	19-1/2	20	3	3-3/16	15-7/8	7-1/2	12	1-3/8	5-1/2	30-3/8	29-5/8
VRT3232WH	(839)	(708)	(956)	(947)	(496)	(508)	(77)	(81)	(404)	(191)	(305)	(35)	(140)	(772)	(753)
VRT3236WS	36	27-7/8	41-3/4	37-1/4	23-1/2	20	3	3-3/16	15-7/8	7-1/2	12	1-3/8	5-1/2	30-3/8	29-5/8
VRT3236WH	(915)	(708)	(1061)	(947)	(597)	(508)	(77)	(81)	(404)	(191)	(305)	(35)	(140)	(772)	(753)
VRT3242WS	42	27-7/8	47-3/4	37-1/4	29-1/2	20	3	3-3/16	15-7/8	7-1/2	12	1-3/8	5-1/2	30-3/8	29-5/8
VRT3242WH	(1067)	(708)	(1213)	(947)	(749)	(508)	(77)	(81)	(404)	(191)	(305)	(35)	(140)	(772)	(753)

Superior

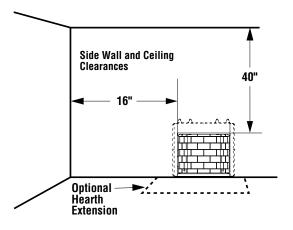
Framing Dimensions

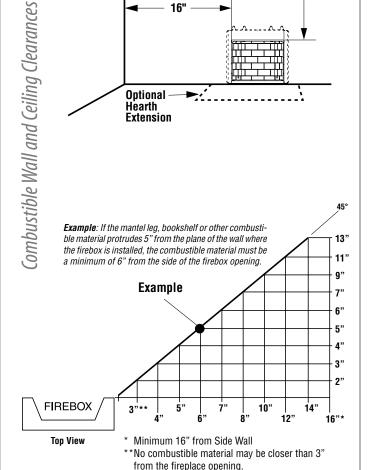
VRT3200 Series

UNIVERSAL VENT-FREE FIREBOXES

	Product Reference Information								
Cat. No. Model Ship. Weight (lbs) Shipping Volu									
F4067	VRT3232WS	180 lbs	20 Cu. Ft						
F4069	VRT3232WH	180 lbs	20 Cu. Ft						
F4070	VRT3236WS	200 lbs	22 Cu. Ft						
F4072	VRT3236WH	200 lbs	22 Cu. Ft						
F4073	VRT3242WS	230 lbs	26 Cu. Ft						
F4075	VRT3242WH	230 lbs	26 Cu. Ft						

Reference Information



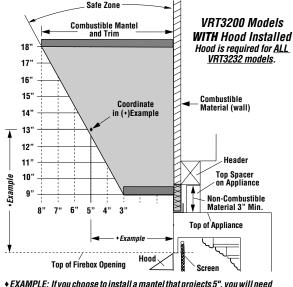


NOTE: Diagrams, illustrations and photographs are not to scale - consult installation instructions. Product designs, materials, dimensions, specifications, colors and prices are subject to change or discontinuance without notice.

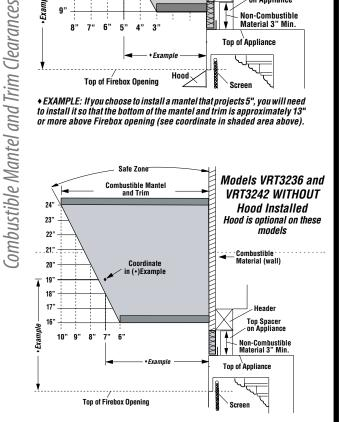
Printed in U.S.A. @ 2019 Innovative Hearth Products P/N 900975-01 REV. B 06/2019



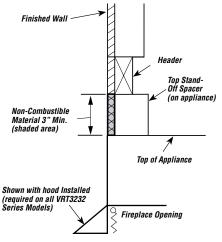
Combustible Wall Above Appliance



◆ EXAMPLE: If you choose to install a mantel that projects 5", you will need to install it so that the bottom of the mantel and trim is approximately 13" or more above Firebox opening (see coordinate in shaded area above).



◆ EXAMPLE: If you choose to install a mantel that projects 7", you will need to install it so that the bottom of the mantel and trim is approximately 18" or more above Firebox opening (see coordinate in shaded area above).



Page 2 of 2