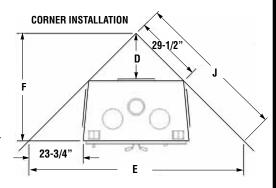
## **WCT6940WS**

### **EPA Wood Fireplaces Specifications**

Cat.#	Model	Description	
F2846	WCT6940WS	EPA Wood-Burning Fireplace	

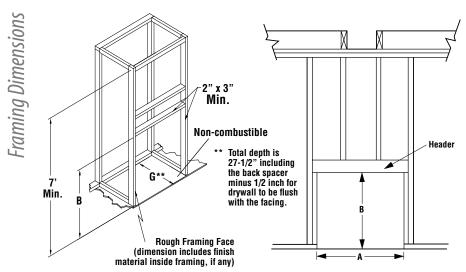
PRODUCT REFERENCE INFORMATION			
Weight	520 lbs		
Firebox W x H x D measured in front	31" x 14-1/2" x 14"		

Back Wall of Chase/Enclosure Including Finising Materials if any			OUTSIDE (	OUTSIDE CHASE		
L*¬ `	<b>—</b>	<u> </u>	<b>-</b>			
H —		$\rightarrow^{\oplus}$		Ğ ** - ↓ —		
	<b>→</b>	_A_	<b>—</b>			
*	•	ning Face (Un nce From Ba		,		



FRAMING DIMENSIONS Fireplace Opening Width				
A <b>①</b>	46-1/4"	1175 mm		
В	50"	1270 mm		
C	42-3/4"	1086 mm		
D	20-7/8"	530 mm		
E	93-7/8"	2384 mm		
F	47"	1194 mm		
G**	27-1/2"	699 mm		
Н	26-3/4"	680 mm		
J	66-3/8"	1686 mm		
L*	1"	26 mm		

The front framing width (A= 46-1/4") will need to be 47" <u>before</u> pushing the fireplace into framing.

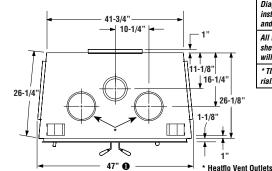


# US

Report No. 16-150

Listed to ULC-S610 & UL-127

EPA certification test emission value 1.3 g/hr per 2020 standard



#### Notes

 ${\it Diagrams, illustrations and photographs are not to scale-consult installation}$ instructions. Product designs, materials, dimensions, specifications, colors and prices are subject to change or discontinuance without notice.

All framing dimensions calculated for 1/2" dry wall at the fireplace face. If sheathing the chase or finishing with other thickness materials, calculations

\* The fireplace must not be in contact with any insulation or loose filling material. Cover the insulation with drywall panels around the fireplace.

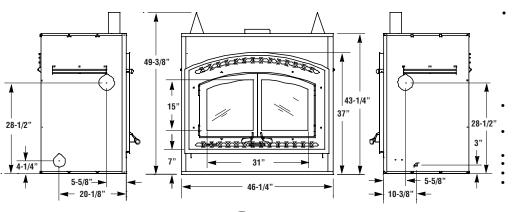
#### **INSTALLATION ACCESSORIES**

- 7" diameter chimney United States Model IHP Snap-Pak, including:
  - Chimney lengths

  - Elbows *(where necessary)*Associated components as per these installation instructions
- 7" diameter chimney Canada Models ASHT® & S2100 manufactured by Security Chimneys® or DuraTech Canada (DTC) manufactured by DuraVent only, including:

  - Chimney lengths
    Elbows (where necessary)
    Associated components as per these installation instructions & instructions provided by the venting manufacturer
  - Decorative Door Required
  - (Order Separately)
     Available in Black or Hammered Steel
    Front Facade Kit Required
  - (Order Separately)
     Available in Black or Hammered Steel
    UZY5 Blower (included)
    VRUW Blower Speed Control (included)
  - Outside Air Kit (Included)



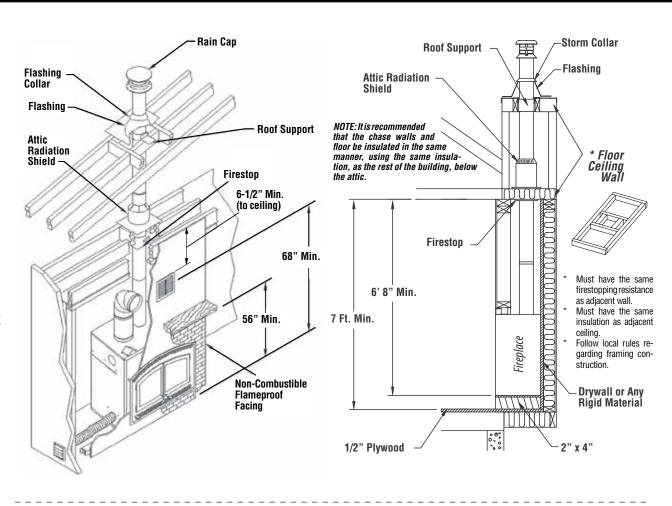


P/N 901005-01, REV. NC, 07/2019

Fireplace Dimensions Listing Information



Page 1 of 2



#### **CLEARANCE TO COMBUSTIBLES**

The following clearances meet the minimum requirements for a safe installation:

Side wall: (fireplace front): 24" (457 mm) measured from the fireplace side.

Ceiling: 6' 8" (2032 mm) measured from the base of the fireplace.

#### Fireplace enclosure:

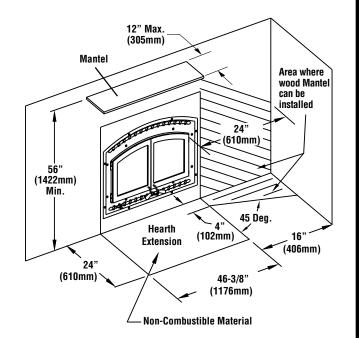
Bottom: 0" to Non-combustible floor

Side: 0" to standoff Back: 0" to standoff

**Top:** Do not fill the space above the fireplace with any material (Except the wood framing)

**Chimney:** 2" (50 mm)

Mantel: 56" (1422 mm) measured from the base of the fireplace.



Printed in U.S.A. © 2019 Innovative Hearth Products P/N 901005-01, REV. NC, 07/2019

