

The WRT8000 is a premium wood burning fireplace that features an astounding 42" tall opening paired with a low profile, flush to hearth design. Interior liner options include a choice of Mosaic Masonry kiln-fired firebrick liners in a split herringbone pattern and a variety of designer colors. For a large classic masonry fireplace look and feel the WRT8000 is the perfect choice.



**FEATURED** WRT8048 fireplace with Ivory Split Herringbone Mosaic Masonry™ brick

# **STANDARD FEATURES**

- Available in a 48" wide and 42" tall opening to provide an exceptional view of the fire
- Flush hearth floor design (hearth spacer required for combustible floor installations)
- Massive smoke dome with no visible smoke shelf for reliable operation
- Fully insulated firebox for increased performance in colder climates
- Mosaic Masonry Firebrick available in a split herringbone pattern and variety of colors (one required)
- Heavy duty steel grate with rugged forged andirons
- Easy access damper control
- Includes mesh fire screens
- ♦ Optional glass door available in black trim finish for improved safety
- Optional gas log sets deliver the charm of a wood fire with the convenience of gas
- Dual (left hand/right hand) outside air kits available for maximum performance
- Durable textured powder coat finish
- ◆ Uses IHP 12DM or 12HT (required for Canada) chimney system
- 4 20 Year Limited Warranty


# **MOSAIC MASONRY FIREBRICK LINERS**


Mosaic Masonry liners are constructed with true kiln fired firebricks and mortared joints for a classic masonry fireplace appearance. Offered in a variety of solid colors in a split herringbone pattern.



# **INTERIOR**







Slate Grey




Warm Red



lvory

# **OPTIONS**

#### **Glass Doors**



Bi-fold glass doors in black trim finish

# **Gas Log Sets**



Smoky Weathered Oak

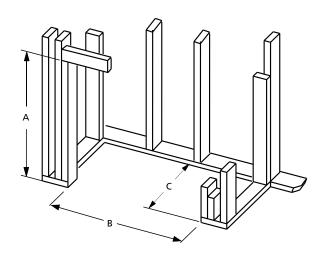


Ashton White Birch



Ozark Charred Oak

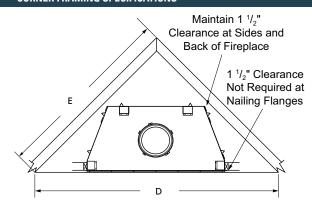
# **FLAT WALL FRAMING SPECIFICATIONS**



### WRT8048

	Α	76-3/8" with hearth spacers	71-1/2" with no spacers		
	В	60-7/8"			
	С	31-5/8"			

### **CORNER FRAMING SPECIFICATIONS**

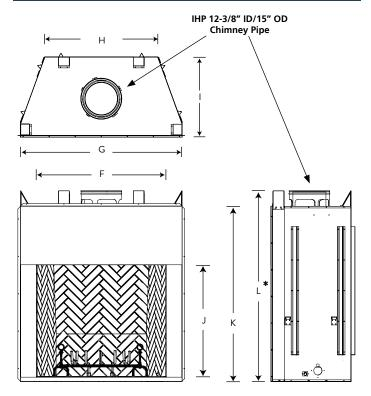


#### WRT8048

D	107-3/8"
Е	78-7/8"

**ON THE COVER:** WRT8000 Fireplace with ivory Split Herringbone

### **APPLIANCE SPECIFICATIONS**



	WRT8048		
F	48"	8"	
G	60-5/8"		
Н	42-3/8"		
ı	30"	30"	
J	42"		
K	65-3/4"	65-3/4"	
L	76-1/4"	* includes hearth spacer	

**IMPORTANT NOTES:** As with any fireplace, this appliance is extremely hot during operation. Read and understand all operating instructions before using this appliance. For further information, consult your dealer.

Local conditions, such as elevation, wind, vent configuration and choice of fuel will affect overall appearance of the fire and heating performance. Performance can also vary with home design and insulation, climate, condition and type of fuel used, appliance location, burn rate, accessories chosen, chimney installation and how the appliance is operated.

 ${\bf Diagrams, illustrations\ and\ photographs\ are\ not\ to\ scale-consult\ installation\ instructions.\ Product\ designs,}$ materials, dimensions, specifications, colors and prices are subject to change or discontinuance without notice.



© 2022 Innovative Hearth Products

Mosaic Masonry™ brick



